Classical simulation of squeezed light in optical waveguide arrays

Andrey A. Sukhorukov,¹ Alexander S. Solntsev,¹ and J. E. Sipe²

¹Nonlinear Physics Centre, Research School of Physics and Engineering, Australian National University, Canberra, Australia ²Department of Physics and Institute for Optical Sciences, University of Toronto, 60 St. George St., Toronto, Ontario, Canada

(Received 14 March 2013; published 17 May 2013)

We show that classical light diffraction in arrays of specially modulated coupled optical waveguides can simulate the quantum process of two-mode squeezing in nonlinear media, with the waveguide mode amplitudes corresponding the signal and idler photon numbers. The whole Fock space is mapped by a set of arrays, where each array represents the states with a fixed difference between the signal and idler photon numbers. We demonstrate a transition from photon number growth to Bloch oscillations with periodical revivals of an arbitrary input state, associated with an increase of the effective phase mismatch between the pump and the squeezed photons.

DOI: 10.1103/PhysRevA.87.053823

PACS number(s): 42.82.Et, 42.65.Lm, 42.50.Dv

I. INTRODUCTION

Arrays of coupled optical waveguides enable flexible manipulation of optical beams [1,2]. Remarkably, the beam evolution can emulate the fundamental wave phenomena in different physical systems [3], including the famous examples of Bloch oscillations [4–6], Zener tunneling [7], and dynamic localization [8–10] originally predicted for electrons in crystalline potentials. Recently, it was shown that classical beam propagation in linear arrays can simulate quantum photonics phenomena including quantum walks [11], transformation of quantum coherent and displaced Fock states [12-15], and generation of photon pairs through spontaneous parametric down-conversion [16]. These analogies on the one hand enable direct visualization of the simulated photon states, and on the other hand suggest novel concepts for the design of waveguide arrays offering new opportunities for the manipulation of optical beams.

In this paper, we show how linear light propagation in waveguide arrays can simulate the dynamics of squeezing. Optical squeezing is a fundamentally important quantum process, which can occur in media with quadratic nonlinearity. Squeezed light can enable high-resolution measurements, beating the standard quantum limit [17].

The paper is organized as follows. In Sec. II we overview the theory of squeezing and present the solution in an operator form. In Sec. III we formulate equations for photon numbers in Fock representation and demonstrate their mapping to classical light propagation in specially designed arrays of optical wave guides. In Sec. IV we discuss the photon state dynamics and the transition to Bloch oscillations associated with the variation of the phase mismatch. In Sec. V we analyze the effect of periodic reversal of the sign of nonlinear coefficient, leading to quasi-phase-matching and quasi-Bloch oscillations. Finally, we present conclusions and outlook in Sec. VI.

II. TWO-MODE SQUEEZING IN NONLINEAR MEDIA WITH ARBITRARY PHASE MISMATCH

We consider two-mode squeezing in the traveling-wave configuration. The theory of such processes is well established [18,19]. In this section we use the established approach to derive the photon state evolution in the general case of varying phase mismatch between the pump and the squeezed photons.

Such analysis is essential for our study, as we later demonstrate a transition in the nature of the light dynamics associated with the variation of the phase mismatch. Specifically, we consider the Hamiltonian in the undepleted pump approximation,

$$\hat{H} = \beta_s(z)a_s^{\dagger}a_s + \beta_i(z)a_i^{\dagger}a_i + \gamma(z)a_s^{\dagger}a_i^{\dagger} + \gamma^*(z)a_sa_i, \qquad (1)$$

where z is the propagation direction, $a_{s,i}^{\dagger}$ and $a_{s,i}$ are the creation and annihilation operators for the signal and idler photons, γ is proportional to the pump amplitude and quadratic nonlinear susceptibility, and $\beta_{s,i}$ characterize the phase mismatch between the signal, idler, and pump. Importantly, we take into account arbitrary dependance of the mismatch and nonlinearity coefficients on the propagation coordinate. Such dependence can be realized experimentally, for example through domain reversal [20] and waveguide tapering.

A. General solution for the operator evolution

Following Refs. [18,19] we formulate Heisenberg equations for the evolution of the operators:

$$i\frac{d\hat{a}_s}{dz} = [\hat{a}_s, \hat{H}], \quad i\frac{d\hat{a}_i}{dz} = [\hat{a}_i, \hat{H}].$$
 (2)

Substituting Eq. (1) into Eq. (2), we obtain

$$i\frac{d\hat{a}_{s}}{dz} = \beta_{s}(z)\hat{a}_{s} + \gamma(z)\hat{a}_{i}^{\dagger},$$

$$i\frac{d\hat{a}_{i}}{dz} = \beta_{i}(z)\hat{a}_{i} + \gamma(z)\hat{a}_{s}^{\dagger}.$$
(3)

We seek solution of Eq. (3) in the form

$$\hat{a}_{s}(z) = [U(z)\hat{a}_{s}(0) + V(z)\hat{a}_{i}^{\dagger}(0)] \exp[-i\tilde{\delta}(z)],$$

$$\hat{a}_{i}(z) = [U(z)\hat{a}_{i}(0) + V(z)\hat{a}_{s}^{\dagger}(0)] \exp[i\tilde{\delta}(z)],$$
(4)

with the initial conditions

$$U(0) = 1, \quad V(0) = 0. \tag{5}$$

After substituting Eq. (4) into Eq. (3), we get

$$i\frac{dU}{dz} = \beta(z)U + \gamma(z)V^*, \tag{6}$$

$$i\frac{dV}{dz} = \beta(z)V + \gamma(z)U^*,$$
(7)

and

$$\tilde{\delta} = \int_0^z \delta(\xi) \, d\xi, \tag{8}$$

where

$$\beta(z) = \frac{\beta_s(z) + \beta_i(z)}{2}, \quad \delta(z) = \frac{\beta_s(z) - \beta_i(z)}{2}.$$
 (9)

It can be checked that $(|U|^2 - |V|^2)$ is a conserved quantity of Eqs. (6) and (7). Then, we can use the representation

$$U = U_{\alpha} \exp(i\varphi), \quad V = V_{\alpha} \exp(i\varphi),$$
 (10)

where

$$U_{\alpha} = \cosh(|\alpha|), \quad V_{\alpha} = -\exp[i \arg(\alpha)] \sinh(|\alpha|) \quad (11)$$

and

$$\alpha = \tanh^{-1} \left(\left| \frac{V}{U} \right| \right) \exp \left[i \arg \left(-\frac{V}{U} \right) \right],$$

$$\varphi = \arg \left(U \right).$$
(12)

The operator solution can then be written as

$$\begin{pmatrix} \hat{a}_{s}(z) \\ \hat{a}_{i}^{\dagger}(z) \end{pmatrix} = \begin{pmatrix} e^{i\varphi - i\tilde{\delta}} & 0 \\ 0 & e^{-i\varphi - i\tilde{\delta}} \end{pmatrix} \begin{pmatrix} U_{\alpha} & V_{\alpha} \\ U_{\alpha}^{*} & V_{\alpha}^{*} \end{pmatrix} \begin{pmatrix} \hat{a}_{s}(0) \\ \hat{a}_{i}^{\dagger}(0) \end{pmatrix}.$$

$$(13)$$

B. Solution in terms of standard two-mode squeezing operator

Let us for a moment consider the case of zero detuning $(\beta_s = \beta_i = 0)$ and constant nonlinearity $(\gamma = \text{const})$. Then $\varphi = \tilde{\delta} = \beta = 0$ and the operator solution is given by Eq. (13) with $U \equiv U_{\alpha}$, $V \equiv V_{\alpha}$, and $\alpha = i\gamma z$. On the other hand, the operator solution can be equivalently written in a general form as [17]

$$\begin{pmatrix} \hat{a}_s(z)\\ \hat{a}_i^{\dagger}(z) \end{pmatrix} = \hat{S}_{\alpha}^{\dagger} \begin{pmatrix} \hat{a}_s(0)\\ \hat{a}_i^{\dagger}(0) \end{pmatrix} \hat{S}_{\alpha}, \tag{14}$$

where the two-mode squeezing or two-photon displacement operator is

$$\hat{S}_{\alpha} = \exp(-i\hat{H}_{\alpha}) = \exp(\alpha^* a_s a_i - \alpha a_s^{\dagger} a_i^{\dagger}).$$
(15)

Now considering the case of arbitrary detuning and nonlinearity parameters, and taking into account the equivalent representations discussed above, we can write the operator solution (13) as

$$\begin{pmatrix} \hat{a}_s(z) \\ \hat{a}_i^{\dagger}(z) \end{pmatrix} = \exp(i\hat{H}^{(s)})\exp(i\hat{H}^{(i)})\hat{S}_{\alpha}^{\dagger} \begin{pmatrix} \hat{a}_s(0) \\ \hat{a}_i^{\dagger}(0) \end{pmatrix} \\ \times \hat{S}_{\alpha}\exp(-i\hat{H}^{(i)})\exp(-i\hat{H}^{(s)}), \quad (16)$$

where

$$\hat{H}^{(s)} = (\tilde{\delta} - \varphi)a_s^{\dagger}a_s, \quad \hat{H}^{(i)} = (-\tilde{\delta} - \varphi)a_i^{\dagger}a_i.$$
(17)

Accordingly, in an interaction picture solution can be represented as

$$|\Psi(z)\rangle = \exp(-i\hat{H}^{(i)})\exp(-i\hat{H}^{(s)})\hat{S}_{\alpha}|\Psi(0)\rangle.$$
(18)

We can now calculate the average photon number evolution. Note that the terms $\exp(-i\hat{H}^{(i)})$ and $\exp(-i\hat{H}^{(s)})$ can be neglected in this calculation, since these operators preserve the photon numbers:

$$\begin{split} n_{s}(z) &\rangle = \langle \hat{a}_{s}^{\dagger}(z) \hat{a}_{s}(z) \rangle = \langle \Psi(0) | \hat{S}_{\alpha}^{\dagger} \hat{a}_{s}^{\dagger}(0) \hat{a}_{s}(0) \hat{S}_{\alpha} | \Psi(0) \rangle \\ &= \langle n_{s}(0) \rangle + |V|^{2} [1 + \langle n_{s}(0) \rangle + \langle n_{i}(0) \rangle] \\ &+ \langle \Psi(0) | [U^{*} V \hat{a}_{s}^{\dagger}(0) \hat{a}_{i}^{\dagger}(0) + U V^{*} \hat{a}_{s}(0) \hat{a}_{i}(0)] | \Psi(0) \rangle. \end{split}$$

$$(19)$$

If the input state has a fixed photon number, i.e., $|\Psi(0)\rangle = |n_s^{(0)}, n_i^{(0)}\rangle$, then

$$\langle n_s(z) \rangle = n_s^{(0)} + |V|^2 \left[1 + n_s^{(0)} + n_i^{(0)} \right],$$

$$\langle n_i(z) \rangle = n_i^{(0)} + |V|^2 \left[1 + n_s^{(0)} + n_i^{(0)} \right].$$
(20)

III. WAVEGUIDE ARRAY DESIGN FOR SIMULATING FOCK STATE EVOLUTION

A. Coupled-mode equations for the photon numbers

A two-mode squeezed state in the number (Fock) basis can be written as [17]

$$|\Psi(z)\rangle = \sum_{n_s=0}^{+\infty} \sum_{n_i=0}^{+\infty} \psi_{n_s,n_i}(z) |n_s,n_i\rangle.$$
 (21)

The equation for the evolution of the state vector is

$$i\frac{d|\Psi(z)\rangle}{dz} = \hat{H}|\Psi(z)\rangle.$$
(22)

Since the photons are generated in pairs, only the states with

$$n_i - n_s = N = \text{const} \tag{23}$$

will be coupled. Since the signal and idler equations are symmetric, with no loss of generality we consider $N \ge 0$, and obtain the coupled-mode equations with modulated coupling for $\psi_n \equiv \psi_{n,n+N}$,

$$i\frac{d\psi_0}{dz} = c_1^*\psi_1 + N\beta_i\psi_0,$$
 (24)

$$i\frac{d\psi_n}{dz} = c_n\psi_{n-1} + c_{n+1}^*\psi_{n+1} + [n\beta_s + (n+N)\beta_i]\psi_n, \quad (25)$$

where $n \ge 1$ and c_n are the modulated coupling coefficients:

$$c_n(z) = \sqrt{n(n+N)}\gamma(z).$$
(26)

We now simplify the coupled equations. First, we make a transformation of the propagation coordinate,

$$Z(z) = \gamma_0^{-1} \int_0^z |\gamma(\xi)| \, d\xi,$$
 (27)

where γ_0 is a positive scaling coefficient, and obtain

$$i\frac{d\psi_0}{dZ} = \tilde{C}_1^*\psi_1 + N\beta_i[\gamma_0/|\gamma(Z)|]\psi_0,$$
 (28)

$$i\frac{d\psi_{n}}{dZ} = \tilde{C}_{n}\psi_{n-1} + C^{*}_{n+1}\psi_{n+1} + [n\beta_{s} + (n+N)\beta_{i}][\gamma_{0}/|\tilde{\gamma}(Z)|]\psi_{n}, \quad (29)$$

053823-2

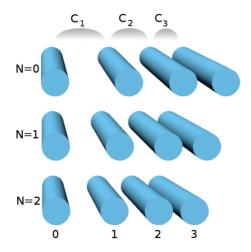


FIG. 1. (Color online) Schematics of waveguide arrays with varying waveguide separation to achieve the coupling $|C_n|$ according to Eq. (30). The coupling and array design depends on the difference between the signal and idler photon numbers: (a) N = 0, (b) N = 1, (c) N = 2.

where

$$C_n(z) = \sqrt{n(n+N)}\gamma_0 \exp\left[i q(Z)\right], \quad \tilde{\gamma}(Z) = \gamma(z), \quad (30)$$

and

$$q(Z) = \arg\left[\tilde{\gamma}(Z)\right]. \tag{31}$$

Next, we make a substitution

$$\psi_n(Z) = E_n(Z) \exp\left[iqn - iN \int_0^Z \beta_i(\xi) \frac{\gamma_0}{|\tilde{\gamma}(\xi)|} d\xi\right] \quad (32)$$

and obtain equations with positive Z-independent coupling coefficients:

$$i\frac{dE_0}{dZ} = |C_1|E_1,$$
 (33)

$$i\frac{dE_n}{dZ} = |C_n|E_{n-1} + |C_{n+1}|E_{n+1} + \rho(Z)nE_n, \qquad (34)$$

where

$$\rho(Z) = \left[2\beta(Z) - \frac{dq}{dZ}\right] \frac{\gamma_0}{|\tilde{\gamma}(Z)|} \,. \tag{35}$$

To perform an optical simulation of Fock-space dynamics, one could use straight arrays of coupled waveguides, with parameters designed to match Eqs. (33) and (34), see examples in Fig. 1. This would be similar to the coupled waveguide structures studied by Keil *et al.* [15], but with different coupling constants.

In the following sections we illustrate features of the generation and evolution of signal and idler photons, as described by Eq. (1), and illustrate those results with plots of how that generation and evolution would be simulated by the propagation of linear, classical light in waveguide arrays.

IV. BLOCH OSCILLATIONS OF SQUEEZED LIGHT

A. Transition from nonoscillatory regime to Bloch oscillations

We now consider the special case of constant (*z*-independent) coefficients $\beta_{s,i}$ and γ . Then the solution of

Eqs. (6) and (7) for the operator amplitudes can be written explicitly as

$$U = \cosh(bz) - \frac{i\beta}{b}\sinh(bz), \quad V = -i\frac{\gamma}{b}\sinh(bz), \quad (36)$$

where

$$b = \sqrt{\beta_{\rm cr}^2 - \beta^2}, \quad \beta_{\rm cr} = |\gamma|. \tag{37}$$

We then use Eq. (20) to find the average photon number evolution for an input state with a fixed photon number, $|\Psi(0)\rangle = |n_s^{(0)}, n_i^{(0)}\rangle$, as

$$\langle n_s(z) \rangle = \langle n_i(z) \rangle - N$$

= $n_s^{(0)} + \frac{|\gamma|^2}{|b|^2} |\sinh(bz)|^2 [1 + N + 2n_s^{(0)}],$ (38)

where according to Eq. (23), $N = n_i^{(0)} - n_s^{(0)}$.

We see that the type of evolution fundamentally changes when the detuning crosses the critical value β_{cr} .

For detunings smaller than the critical value, $|\beta| < \beta_{cr}$, *b* is real, and at large *z* the values of *U* and *V* will rapidly grow corresponding to quickly increasing photon numbers according to Eq. (19).

For detunings larger than the critical value, $|\beta| > \beta_{cr}$, *b* is imaginary, and the solution becomes oscillating with the period

$$\Delta z = \frac{\pi}{|b|} = \frac{\pi}{\sqrt{\beta^2 - \beta_{\rm cr}^2}}.$$
(39)

At distances $z = m\Delta z$, where m = 1,2,3,4,..., the solution returns to the input state. Note that such dynamics will occur for any input, in lattices corresponding to any value of *N*. By analogy with the simulation of this dynamics in coupled waveguides, we refer to this regime as that of *squeezed light Bloch oscillations*, as a generalization of spatial Bloch oscillations in waveguide arrays [4–6] or *squeezed light quantum bouncing ball*, as a generalization of the "quantum bouncing ball" in photonic lattices [21,22].

In the special case of equal signal and idler photon numbers, when N = 0, the coupling and detuning coefficients in Eqs. (33) and (34) directly correspond to the previously studied lattice with linearly increasing hopping rate and on-site potential [23]. Longhi [23] first identified a transition between Bloch oscillations and nonperiodic dynamics, which agrees with our findings for a more general coupling dependence corresponding to arbitrary N. Actually, we find that the lattice modulation parameters in Eqs. (33) and (34) belong to a previously identified class of lattices with commensurate energy levels [24], where Bloch oscillations were predicted. Specifically, our model corresponds, up to a gauge transformation, to Eqs. (1) and (2) in Longhi [24] with $F_1(n) =$ $\gamma_0^{1/2}q(n + N + 1)$ and $F_2(n) = \gamma_0^{1/2}q^{-1}n$, where q is defined to satisfy the relation $(q + q^{-1}) = -\rho\gamma_0^{-1/2}$.

There have also been recent studies of Bloch-like oscillations in Jaynes-Cummings [25] and Glauber-Fock photonic lattices [14,15], where the oscillation period was found to be inversely proportional to the linear detuning between the waveguides (β in our notations). These results can be obtained as a limiting case of our study by taking $N \rightarrow \infty$ and $\gamma = \gamma_0 \rightarrow \gamma_\infty / \sqrt{N}$. In this case, $C_n \rightarrow \gamma_\infty \sqrt{n}$ and 1

 $\Delta z = 2\pi/|\rho|$, as for the Glauber-Fock lattice considered previously [14,15].

B. Evolution of the input vacuum state

We first illustrate the general results for the squeezed vacuum state. The vacuum state at the input corresponds to the initial conditions

$$\Psi = 0, \quad \psi_1(z=0) = 1, \quad \psi_{n>1}(z=0) = 0.$$
 (40)

Combining the expression for the squeezed vacuum state [17] with Eq. (18), we obtain

$$\psi_n(z) = e^{2i\varphi n} \frac{1}{\cosh(|\alpha|)} (-1)^n e^{in\theta} \left[\tanh(|\alpha|) \right]^n.$$
(41)

For convenience, we can choose the scaling coefficient $\gamma_0 = |\gamma|$, such that $Z \equiv z$, and then the normalized mode amplitudes are found as

$$E_{n}(Z) = [\cosh^{2}(bZ) + \beta^{2}|b^{-1}\sinh(bZ)|^{2}]^{-1/2} \\ \times \left[\frac{-i|\gamma|b^{-1}\sinh(bZ)}{\cosh(bZ) + i\beta b^{-1}\sinh(bZ)}\right]^{n}.$$
 (42)

We plot the characteristic dependencies of the mode intensities in Figs. 2(a)–2(d) for different values of the phase mismatch. In the phase-matched regime, the photon number increases rapidly, as marked with the dashed line in Fig. 2(a). For phase mismatch chosen at the threshold, $\beta - \beta_{cr}$, the photon number also grows continuously, but at a slower rate; see Fig. 2(b). However, as the mismatch is increased above the threshold value, the photon number growth becomes bounded, and the photon distribution periodically returns to the input state; see Figs. 2(c) and 2(d). In particular, the oscillation period is $\Delta z = 2$ for the mismatch parameter in Fig. 2(d).

C. Synchronous squeezed light Bloch oscillations

We now illustrate that for an arbitrary input, the Bloch oscillations occur synchronously, with the same oscillation period according to Eq. (39). We fix the values of the nonlinear

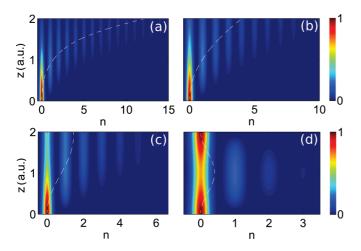


FIG. 2. (Color online) Evolution of light intensity in waveguide arrays simulating the photon number distribution in squeezed vacuum states, for different values of the phase mismatch β : (a) 0, (b) 1, (c) 1.3, and (d) 1.86. Dashed lines show the average signal photon number. For all the plots, $\gamma = 1$ and N = 0.

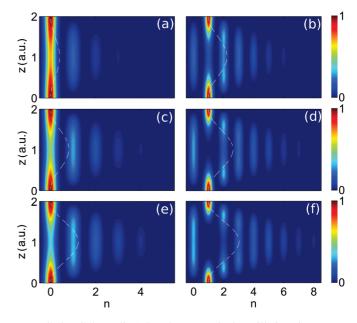


FIG. 3. (Color online) Synchronous Bloch oscillations in waveguide arrays corresponding to various input conditions: (a, c, e) input at the waveguide n = 0 corresponding to $n_s^{(0)} = 0$ and (b, d, f) input at the waveguide corresponding to $n_s^{(0)} = 1$. Dashed lines show the average signal photon number. The photon population differences between the signal and idler photons are (a, b) N = 0, (c, d) N = 1, (c, d) N = 2, and these are simulated using arrays with different couplings as illustrated in Fig. 1. For all the plots, $\gamma = 1$ and $\beta = 1.86$.

and phase mismatch coefficients and perform numerical simulations corresponding to different initial conditions. The three rows in Fig. 3 show the evolution for the photon number differences between the signal and idler modes N = 0, 1, 2, and these correspond to accordingly different configurations of waveguide arrays as illustrated in Fig. 1. The left and right columns in Fig. 3 correspond to different excitation condition of each array, where the light is coupled to the first or second waveguide at the input, respectively. Such coupling represents the input states with zero $(n_s^{(0)} = 0)$ or one $(n_s^{(0)} = 1)$ photon number distributions are strongly dependent on the input number of photons in the signal and idler modes. Nevertheless, in agreement with the analytical predictions, the full revival of an input state is observed after one Bloch oscillation period.

Such features of Bloch oscillations with the periodic revivals indicate that the spectrum of eigenmodes in the lattices is equidistant, forming a semi-infinite Wannier-Stark ladder with the spacing between the levels of $2\pi/\Delta z$. Moreover, this spectrum is the same for different arrays corresponding to various values of *N*.

V. PERIODIC RECONSTRUCTION AND SQUEEZING IN QUASI-PHASE-MATCHED SCENARIOS

In media with quadratic nonlinearity, the efficiency of interactions can be increased under the presence of phase mismatch through the quasi-phase-matching (QPM) technique [20]. With this approach, the sign of the quadratic nonlinear coefficient is reversed along the propagation direction. We analyze the effect of such modulation on the simulation

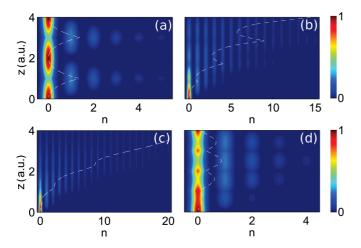


FIG. 4. (Color online) Effect of periodic sign reversal of the nonlinear coefficient with the period L = 2 for different values of the phase mismatch β : (a) 0, (b) 1, (c) 1.86, and (d) 2.5. Dashed lines show the average signal photon number. For all the plots, $|\gamma(x)| = 1$ and N = 0.

of squeezing dynamics in waveguide arrays, considering a periodic modulation of the sign of the nonlinear coefficient. Specifically, we take $\gamma(x) = \gamma_0 > 0$ for $0 \le x < L/2$ and $\gamma(x) = -\gamma(x - L/2)$ for $x \ge L/2$, where *L* is the modulation period. In terms of the coupled-mode Eqs. (33) and (34), each of the sign reversals correspond to $\rho(Z) = \pi \sum_m \delta(Z - mL/2)$, where $\delta(Z)$ is the Dirac delta function. Accordingly, at these positions the phase of the wave function is abruptly changed as $E_n(mL/2 + \xi) = (-1)^n E_n(mL/2 - \xi)$ for $\xi \rightarrow +0$. Such phase modulation was suggested previously for the realization of image reconstruction [26,27]; however, we find that in our system the possibility of input state reconstruction strongly depends on the phase mismatch.

We present the simulation results in Fig. 4 for the evolution of an input vacuum state with different values of the phase mismatch. In the case of exact phase matching ($\beta = 0$), the reversal of the sign of nonlinear coefficient effectively reverses the propagation dynamics, such that after each modulation period the input state is restored, similar to the results of Longhi *et al.* [26,27]. As a phase mismatch is introduced, the reversals are suppressed; see Figs. 4(b) and 4(c). This agrees with the general feature of QPM that the effective phase mismatch is modified by the reciprocal wave vector $2\pi/L$. The fastest increase of the photon number is visible in Fig. 4(c), when the mismatch ($\beta = 1.86$) is chosen such that the Bloch oscillation period in the absence of QPM [Fig. 2(d)] exactly matches the QPM period. For particular values of mismatches, the revival of the input state can occur as shown in Fig. 4(d). The latter case resembles the regime of quasi-Bloch oscillations and dynamic localization [28].

VI. CONCLUSIONS

In conclusion, we have demonstrated that arrays of optical waveguides with specially modulated coupling can directly model the photon number evolution in the process of quantum two-mode squeezing, in the general case of coordinatedependent phase mismatch and nonlinearity coefficients. We identified a phase-mismatch dependent transition between a gradual beam diffraction corresponding to an increase of the squeezed photon numbers, and Bloch oscillations with the periodic revival of an arbitrary input state. Additionally, we have illustrated a different regime of revivals associated with the periodic reversal of the effective nonlinear coefficient, resembling the regimes of input reconstruction and quasi-Bloch oscillations.

We anticipate that our results on the families of waveguide arrays with modulated parameters may stimulate further studies towards novel opportunities of employing such lattices for manipulation of optical beams including all-optical switching of intense beams [2,3] and control of spatial entanglement through quantum walks with correlated photons [29].

ACKNOWLEDGMENTS

The work of A.A.S. and A.S.S. was supported by the Australian Research Council, including Discovery Project DP130100135 and Future Fellowship FT100100160. J.E.S. thanks the Natural Sciences and Engineering Research Council of Canada for financial support.

- D. N. Christodoulides, F. Lederer, and Y. Silberberg, Nature (London) 424, 817 (2003).
- [2] F. Lederer, G. I. Stegeman, D. N. Christodoulides, G. Assanto, M. Segev, and Y. Silberberg, Phys. Rep. 463, 1 (2008).
- [3] I. L. Garanovich, S. Longhi, A. A. Sukhorukov, and Y. S. Kivshar, Phys. Rep. 518, 1 (2012).
- [4] U. Peschel, T. Pertsch, and F. Lederer, Opt. Lett. 23, 1701 (1998).
- [5] T. Pertsch, P. Dannberg, W. Elflein, A. Brauer, and F. Lederer, Phys. Rev. Lett. 83, 4752 (1999).
- [6] R. Morandotti, U. Peschel, J. S. Aitchison, H. S. Eisenberg, and Y. Silberberg, Phys. Rev. Lett. 83, 4756 (1999).
- [7] H. Trompeter, W. Krolikowski, D. N. Neshev, A. S. Desyatnikov, A. A. Sukhorukov, Y. S. Kivshar, T. Pertsch, U. Peschel, and F. Lederer, Phys. Rev. Lett. 96, 053903 (2006).

- [8] G. Lenz, R. Parker, M. C. Wanke, and C. M. de Sterke, Opt. Commun. 218, 87 (2003).
- [9] S. Longhi, M. Marangoni, M. Lobino, R. Ramponi, P. Laporta, E. Cianci, and V. Foglietti, Phys. Rev. Lett. 96, 243901 (2006).
- [10] A. Szameit, I. L. Garanovich, M. Heinrich, A. A. Sukhorukov, F. Dreisow, T. Pertsch, S. Nolte, A. Tuennermann, and Y. S. Kivshar, Nature Phys. 5, 271 (2009).
- [11] H. B. Perets, Y. Lahini, F. Pozzi, M. Sorel, R. Morandotti, and Y. Silberberg, Phys. Rev. Lett. 100, 170506 (2008).
- [12] A. Perez-Leija, H. Moya-Cessa, A. Szameit, and D. N. Christodoulides, Opt. Lett. 35, 2409 (2010).
- [13] R. Keil, A. Perez-Leija, F. Dreisow, M. Heinrich, H. Moya-Cessa, S. Nolte, D. N. Christodoulides, and A. Szameit, Phys. Rev. Lett. **107**, 103601 (2011).

- [14] A. Perez-Leija, R. Keil, A. Szameit, A. F. Abouraddy, H. Moya-Cessa, and D. N. Christodoulides, Phys. Rev. A 85, 013848 (2012).
- [15] R. Keil, A. Perez-Leija, P. Aleahmad, H. Moya-Cessa, S. Nolte, D. N. Christodoulides, and A. Szameit, Opt. Lett. 37, 3801 (2012).
- [16] M. Grafe, A. S. Solntsev, R. Keil, A. A. Sukhorukov, M. Heinrich, A. Tunnermann, S. Nolte, A. Szameit, and Y. S. Kivshar, Sci. Rep. 2, 562 (2012).
- [17] C. Gerry and P. Knight, *Introductory Quantum Optics* (Cambridge University Press, New York, 2004).
- [18] L. Mandel and E. Wolf, Optical Coherence and Quantum Optics (Cambridge University Press, New York, 1995).
- [19] M. I. Kolobov, Rev. Mod. Phys. 71, 1539 (1999).
- [20] M. M. Fejer, G. A. Magel, D. H. Jundt, and R. L. Byer, IEEE J. Quantum Electron. 28, 2631 (1992).

- [21] S. Longhi, Phys. Rev. A 77, 035802 (2008).
- [22] G. Della Valle, M. Savoini, M. Ornigotti, P. Laporta, V. Foglietti, M. Finazzi, L. Duo, and S. Longhi, Phys. Rev. Lett. **102**, 180402 (2009).
- [23] S. Longhi, Phys. Rev. B 80, 033106 (2009).
- [24] S. Longhi, Phys. Rev. B 82, 041106 (2010).
- [25] S. Longhi, Opt. Lett. 36, 3407 (2011).
- [26] S. Longhi, Opt. Lett. 33, 473 (2008).
- [27] A. Szameit, F. Dreisow, M. Heinrich, T. Pertsch, S. Nolte, A. Tunnermann, E. Suran, F. Louradour, A. Barthelemy, and S. Longhi, Appl. Phys. Lett. 93, 181109 (2008).
- [28] J. Wan, C. M. de Sterke, and M. M. Dignam, Phys. Rev. B 70, 125311 (2004).
- [29] A. Peruzzo, M. Lobino, J. C. F. Matthews, N. Matsuda, A. Politi, K. Poulios, X. Q. Zhou, Y. Lahini, N. Ismail, K. Worhoff, Y. Bromberg, Y. Silberberg, M. G. Thompson, and J. L. O'Brien, Science **329**, 1500 (2010).