



Incremental Growth of Layered Mafic-Ultramafic Intrusions Through Melt Replenishment Into a Crystal Mush Zone Traced by Fe-Hf Isotope Systematics

Oliver Nebel^{1*}, Paolo A. Sossi², Timothy J. Ivanic³, Antoine Bénard⁴, Nicholas J. Gardiner^{1,5}, Richard L. Langford⁶ and Richard J. Arculus⁷

¹ School of Earth, Atmosphere and Environment, Monash University, Clayton, VIC, Australia, ² Department of Earth Sciences, Eidgenössische Technische Hochschule, Zurich, Switzerland, ³ Geological Survey of Western Australia, East Perth, WA, Australia, ⁴ Institute of Earth Sciences, Géopolis, Lausanne, Switzerland, ⁵ School of Earth and Environmental Sciences, St. Andrews, United Kingdom, ⁶ Independent Researcher, Geeveston, TAS, Australia, ⁷ Research School of Earth Sciences, The Australian National University, Canberra, ACT, Australia

OPEN ACCESS

Edited by:

Morten Bugge Andersen, Cardiff University, United Kingdom

Reviewed by:

Anne-Sophie Bouvier, Université de Lausanne, Switzerland Shui Jiong Wang, China University of Geosciences, China

> *Correspondence: Oliver Nebel oliver.nebel@monash.edu

Specialty section:

This article was submitted to Geochemistry, a section of the journal Frontiers in Earth Science

Received: 23 July 2019 Accepted: 07 January 2020 Published: 10 March 2020

Citation:

Nebel O, Sossi PA, Ivanic TJ, Bénard A, Gardiner NJ, Langford RL and Arculus RJ (2020) Incremental Growth of Layered Mafic-Ultramafic Intrusions Through Melt Replenishment Into a Crystal Mush Zone Traced by Fe-Hf Isotope Systematics. Front. Earth Sci. 8:2. doi: 10.3389/feart.2020.00002 Layered mafic-ultramafic intrusions (LMI) are among the largest igneous bodies on Earth, and represent aggregations of large volumes of mantle- and some crustalderived melts. Melts are emplaced over time-intervals of less than 1 million years, predominantly through multiple pulses of injections into pre-existing melt-crystal slurries. The dynamic interaction of physical processes, including density-driven separation and mixing of different components, within a solidifying magma chamber leads to such extreme chemical diversity between cumulate rock units that no unified model currently explains all aspects of the genesis of these intrusions. Here we present whole-rock stable Fe isotope data (expressed in % variations as δ^{57} Fe relative to IRMM-014) for samples of drill core taken from the stratified paleo-magma chamber of the Upper Zone of the late-Archean Windimurra Igneous Complex, Western Australia. Variations from near chondritic (δ^{57} Fe \sim + 0‰) to heavy (δ^{57} Fe \sim + 0.2‰) values show a co-variation with initial radiogenic Hf isotope data that is unique to the Windimurra Upper Zone. The systematic isotopic variations from the roof to the base of the Upper Zone are best explained by an intricate sequence of events that included fractional crystallization and physical mixing. We propose that melt freshly sourced from the mantle was injected into and inflated a pre-existing crystal-melt mush comprising the upper Middle Zone. Reestablishment of crystal layering after replenishment introduced a chemical stratification with the formation of what became the Upper Zone and a crystal-interstitial melt ratio decreasing from roof to base. Basal, vanadiferous magnetitite horizons crystallized from Fe out of the liquid-in-residence. Variable degrees of perturbation and chaotic stirring of crystals with imperfect mixing of new and old components was followed by rapid crystal settling and subsequent cumulate stratification. Such melt rejuvenation, proposed here to be the cause for a newly established Upper Zone, leaves no unique petrologic fingerprint and forges a range in hybrid magma compositions throughout the Upper Zone rather than one single parental melt. This incremental growth of the intrusion

1

can explain not only the observed coupled Fe-Hf isotope systematics, but also mineral disequilibria and cryptic layering in layered intrusions. In the context of incremental pluton assembly, two-component mixing paired with source heterogeneity can, at least in parts, potentially explain zircon-hosted Hf isotope heterogeneity so often observed in larger magmatic bodies.

Keywords: layered intrusions, Fe isotopes, melt replenishment, magma mixing, Windimurra Complex

INTRODUCTION

Layered mafic-ultramafic intrusions (LMI) are among the largest igneous bodies on Earth (Cawthorn, 1996; Ernst and Buchan, 2001) and have been subject to detailed investigations for decades, yet their petrogenesis remains a matter of ongoing debate. Most LMI are emplaced into the crust via pulses of mantle-derived magma over a relatively short period of time (Zeh et al., 2015), the magma considered by many to be the result of partial melting within an uprising mantle plume at the base of cratonic, proto-lithospheric roots (Hatton, 1995; Ernst and Buchan, 1997, 2001; Nebel et al., 2013a). Subdivisions of the magmatic body into stratiform rock packages reflect a broad succession from an ultramafic base towards an evolved roof section, as represented for example, by the Bushveld-, Windimurra-, Stillwater-, and Duluth complexes, and the Sept Ile Intrusion.

The stratiform packages, or "zones," are characterized by rhythmic or intermittent modal layering of mineral abundances, which relate to complex magma chamber processes. These processes can include, but are not limited to: (i) physical crystalliquid separation through gravity settling (Naslund et al., 1991); (ii) compaction and expulsion, or filter pressing (Berger et al., 2017), often in conjunction with (iii) convection, including double-diffusive convection (Cawthorn and McCarthy, 1980; McBirney, 1995; Bons et al., 2015); (iv) melt recharge and mixing (Kruger, 2005; Yuan et al., 2017), or not (Tegner et al., 2006); (v) liquid immiscibility (VanTongeren and Mathez, 2012; Charlier et al., 2013; Vukmanovic et al., 2018) and/or accompanied by (vi) crustal contamination. Notable is that most minerals have gradual compositional zoning, which has typically been related to growth from late-stage liquids trapped within inter-grain space (McBirney, 1995). The bulk rock composition of each layer thus mirrors a combination of modal mineral abundances and interstitial, late-stage liquids, which are not necessarily in chemical equilibrium. Additional petrologic complexities are revealed by cryptic layering that is manifest in trace element variations within mineral species both within and between layers. This trace element heterogeneity may be consequent to melt rejuvenation by magmatic recharge involving two liquids that are similar in their major element systematics (Tanner et al., 2013). Due to the cumulate nature of the layered series, and often unknown mineral-melt ratios (cumulate phases vs. interstitial liquid), bulk rock compositions are also often deemed to be of limited use for modeling crystal fractionation as they do not relate to a simple parental liquid composition and cannot straightforwardly be related to a liquid line of descent (Morse, 1976). From the sum of these complex observations, it is also clear

that most minerals are not in equilibrium with each other, both compositionally (Dunham and Wadsworth, 1978; Czamanske and Loferski, 1996) and isotopically (Chen et al., 2018), rendering parental liquid calculations from mineral compositions specious.

Compositional variations in major and trace elements of both cumulus and intercumulus minerals may also be accompanied by large variations in radiogenic isotope ratios, such as ⁸⁷Sr/⁸⁶Sr (Kruger, 1994; Maier et al., 2000; Yang et al., 2013). This isotopic heterogeneity indicates some degree of magma mixing either through magma recharge by isotopically diverse magmas or by late-stage fluid-wall rock interaction and associated contamination. These external factors must operate in addition to, and in concert with, internal magma chamber processes, such that LMI are usually treated as open systems. To this end, the sum of petrologic and geochemical observations has led to a variety of models that can explain some individual features of intrusions, but it seems that no single model can capture the complexity of all these magmatic bodies.

Here, we endeavor to constrain the processes that produced the chemical diversity found within the Upper Zone of the ca. 2.8 Ga old Windimurra Igneous Complex of the Yilgarn Craton, Western Australia (Ivanic et al., 2018). We use stable Fe isotopes measured in Upper Zone rocks in order to constrain those magmatic process that led to the formation of the layering. A unique feature of the Windimurra Igneous Complex is that the Upper Zone shows apparent initial Hf isotope heterogeneity among whole-rock samples that varies with intrusion depth. In addition, mineral separates show extreme isotope signatures with $\varepsilon_{Hf}(2.8Ga) > +20$ (Nebel et al., 2013a). These variations have been interpreted as resulting from the influx of a new magma batch into a pre-existing crystal mush with an apparent two-component mixing within the Upper Zone.

We present whole-rock stable Fe isotope data for samples taken from within the Upper Zone, sampled via drill core material. Four cores collectively sample several hundreds of meters of the Upper Zone, which has characteristic layering on the cm scale, including repetitive, intermittent crystal cumulate horizons. These horizons are mainly troctolitic to gabbroic in composition, with locally concentrated Fe-Ti oxides, predominantly found at the base of the Upper Zone. A detailed description of the rocks is given in Nebel et al. (2013b).

Previous Fe isotope studies on other LMI revealed complex Fe isotope systematics in neighbouring minerals within cumulate layered intrusive rocks (Chen et al., 2014; Liu et al., 2014), yet without any systematic variations, and even in the case of the Bushveld Complex, without notable isotope fractionation (Bilenker et al., 2017). Here, we measured Fe isotope compositions in cumulate rocks with known variable whole-rock Hf isotope systematics that relate to magma mixing, which vary with intrusion depth (Nebel et al., 2013a). We propose a hypothesis of layered intrusion magmatic recharge based on the relationship between stable Fe and radiogenic Hf isotopes that, in tandem, can explain some cryptic features of layered intrusions.

Geologic Background and Sample Description

The Windimurra Igneous Complex is a layered mafic-ultramafic intrusion, located in the central Youanmi Terrane of the Western Australian Yilgarn Craton (Figure 1; Ivanic et al., 2010; Wingate et al., 2012). It is composed of several zones (Mathison and Booth, 1990; Mathison et al., 1991; Ivanic et al., 2018) that broadly resemble those of other layered intrusions and most likely represent multiple injections of juvenile, mantle-derived melts into larger magma chambers (Nebel et al., 2013b). A detailed description of the stratigraphy of the Windimurra Igneous Complex is given in Ivanic et al. (2018). In brief, the Complex is similar in size to the Duluth Complex (United States) and has a thickness, determined from seismic imaging, of about 11 km (Ivanic et al., 2018). The base of the Complex is formed by an Ultramafic Zone (\sim 3 km thickness) with, in parts, serpentinized olivine-chromite horizons, overlain by a Lower Zone (~5 km) composed of leuco-gabbro-norites and olivinegabbros. The succeeding Middle Zone (~1.5 km) contains abundant gabbros with the first appearance of Ti-Fe oxides. The Upper Zone (~ 1 km) of the Complex, the focus of this study, is composed of a series of layers that contain dominantly either feldspar (noritic), olivine-pyroxene (gabbroic) or Fe-Ti-oxides (magnetitic). However, each layer is a continuum between these end-member compositions with different proportions of olivine, pyroxene, plagioclase, and magnetite-ilmenite. Fresh drill core samples in this study represent various macroscopic horizons, which formed as mineral cumulate layers (Nebel et al., 2013b). In Figure 2, Harker diagrams illustrate the variability in major elements in the Upper Zone cumulates, and also show a grouping of samples into three distinct subsets of samples. The grouping is based on the respective distributions of samples in the Harker plots, which reflect the modal mineralogy of the rocks, dominated by either olivine and pyroxene, feldspar, or Fe-Ti-oxides. Drill cores MNDD001-MNDD004 represent four sequences that penetrate a large portion of the Upper Zone, and are correlated, based on marker horizons, resulting in approximately 500 meters stratigraphic thickness of the Upper Zone.

Analytical Procedures

All samples were crushed by hydraulic press and subsequently milled by an agate planet mill. Sample descriptions, and analytical details of both major and trace element data analyses, and whole-rock Lu-Hf isotope analyses can be found in previous publications (Nebel et al., 2013a,b).

For Fe isotope analyses, ca. 25 mg of whole rock powder was dissolved in a mixture of distilled, concentrated HF-HNO₃ in 15 ml Savillex vials at 130 degrees Celsius for 48 hours on a hotplate. After evaporation to dryness, each sample was redissolved in concentrated nitric acid and H_2O_2 , and dried again

until a clear solution was obtained. Finally, each sample was taken up in 9 M HCl, and Fe was purified using BIORAD AG-MP-1M chromatographic extraction resin. The details of the procedure and additional standard reference materials are given in Cheng et al. (2014).

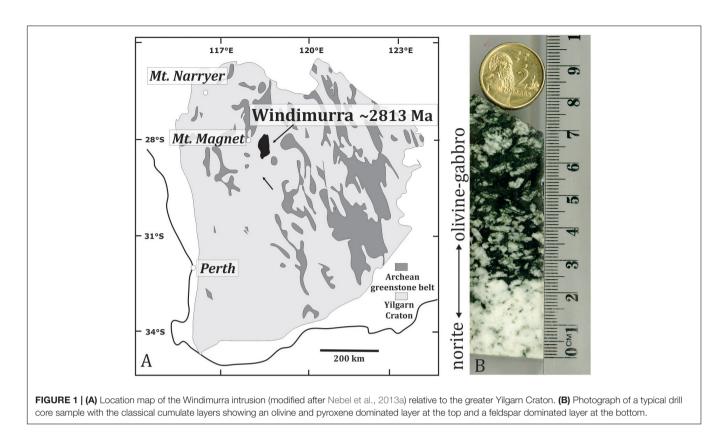
Mass spectrometric analyses follow the protocols detailed in Sossi et al. (2015). In brief, ca. 6 ppm of sample material was spiked with 20 ppm Ni ICP standard solution for external mass bias control. All samples were analyzed three times, bracketed with the IRMM-014 standard reference material. Deviations in the per mil notation (δ^{57} Fe) are reported as an average of repeated analyses. The external precision of the method is $\pm 0.03\%$ (2 s.d. of the mean) deduced from repeated analyzed of international reference materials as reported in Sossi et al. (2015), and is applied to all samples unless internal errors are larger. The internal error of each analyses is the standard deviation of the mean of the average of the three repeated analyses. The external error is the two standard deviation of the reference material. As a quality control measure the BCR-2 standard reference material was analyzed five times with a mean of δ^{57} Fe = 0.14 \pm 0.02% (identical to that reported in Sossi et al., 2015) with the error being the two standard deviation of the mean. Blanks were below detection limit and negligible.

RESULTS

Iron isotope compositions in cumulate whole rocks (listed in **Table 1**) vary from δ^{57} Fe = -0.09% to +0.21%, and thus are spread over igneous rock compositions reported for other mafic systems (Williams et al., 2005; Schuessler et al., 2007; Weyer and Ionov, 2007; Poitrasson et al., 2013; Teng et al., 2013; Foden et al., 2015). A similar spread has also been reported for other layered intrusions, although some intrusions show a larger, whereas others smaller variations. There is no observed correlation between Fe isotope compositions and major element abundances (Ca-Al-Fe-Mg-Si-Ti), rock type or associated modal mineral abundance. Iron isotopes, however, show systematic variations with intrusion depth (Figure 3), with progressively lighter isotopes measured toward the base of the Upper Zone. These systematics are coherent and show a positive relationship with initial Hf isotopes (Nebel et al., 2013a), except for the magnetitites (Figure 3) at the base of the intrusion, which show a reverse trend between Fe and Hf isotopes.

DISCUSSION

Hafnium isotopes do not fractionate during igneous differentiation, thus any systematic isotope variations within the intrusion must result from two-component mixing of magmas with distinct Hf isotope values. Because we find that the whole-rock Fe isotopes largely follow a similar trend to the Hf isotopes, we conclude these variations must also relate to mixing of end-members with different Fe isotope values. The alternative is that the Fe isotope variation results from progressive crystal fractionation, which may have occurred contemporaneously with



magma mixing of two isotopically distinct melts. Both scenarios are explored here.

Crystal Fractionation

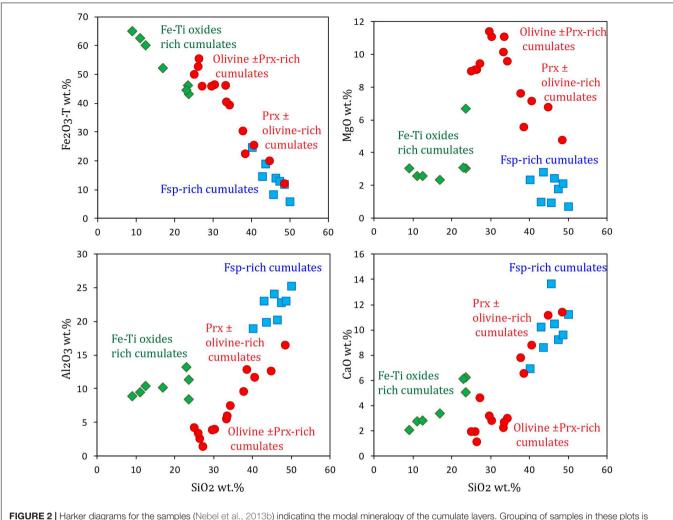
Variations in Fe isotopes may reflect progressive crystal fractionation through removal of Fe²⁺-bearing phases (Weyer, 2008) within the Upper Zone magma batch during cooling. The trend observed in Figure 3 requires that minerals with an isotopically heavier composition accumulated at the roof of the intrusion, or that crystallization started in the centre of the Upper Zone and progressed toward the top and bottom with residual, isotopically heavier melts. In a closed magmatic system this indicates a bottom-to-top crystallization because light isotopes are incorporated first with the removal of Fe²⁺ (and thus isotopically light iron) into olivine, notably with the exclusion of magnetitites. However, Hf isotopes do not fractionate during this process, and the accompanying trend in these radiogenic isotopes requires that during this processes of crystal settling, additional processes must have occurred that can explain the variation in radiogenic Hf isotopes. The only viable scenario to create a systematic Hf isotope gradient is involves a replenishing melt with a distinct Hf isotope composition, which would have progressively filled either the roof or the basement sections of an Upper Zone crystal mush area. In this scenario, the combined Hf-Fe isotopes demand that crystal fractionation (monitored through Fe) needs to progress contemporaneous to, and in concert with, melt injection (monitored through Hf isotopes). However, such a scenario, even though not impossible, seems thoroughly implausible. Effective and progressive crystal

separation from liquid in a magma mush zone, as would be required to explain the combined trend in Fe-Hf isotopes through igneous differentiation alone, also ignores the repetitive modal layering of the intrusion. Double-diffusive convection (Huppert and Sparks, 1984) or small perturbation density horizons (Bons et al., 2015) would allow layers to develop individual Fe isotope batches within repetitive layering horizons. Yet this would need to occur progressively at the same rate that magma is being replenished into the system. The latter is required to satisfy the gradient in Hf isotopes and does not even account for potential differences in Fe isotopes between replenished and existing melts. We thus exclude igneous differentiation as the cause for the observed Fe-Hf isotope systematics.

Two-Component Mixing

Magma mixing between two components with distinct Hf isotope signatures requires one end-member to have a highly radiogenic Hf isotope signature at 2.8 Ga (i.e., much higher than the depleted mantle, $\varepsilon_{Hf}(t) \sim +10$ in whole rocks and >+15 in mineral separates), and a second component with a near primitive-mantle like composition with $\varepsilon_{Hf}(t) \sim +1$ (Nebel et al., 2013a). For a mixing scenario the co-variations between Fe and Hf isotopes in **Figure 4** for the silicate-rich horizons only (i.e., excluding magnetitites, see section "Discussion") also implies that the primitive mantle $\varepsilon_{Hf}(t)$ component is also primitive mantle-like in its Fe isotope composition with δ^{57} Fe $\sim 0\%$ (**Figure 4**).

For a layered intrusion whose magma is supposedly sourced from a mantle plume, it is plausible to assume that parental melts directly derived from within the plume are of basaltic to



defined by the dominant mineralogy with one group being dominated by olivine and pyroxene, one by feldspar and one by Fe-Ti oxides.

komatiitic composition (Campbell et al., 1989). Archean mantlederived liquids from komatiites show variations in their Fe isotope composition from δ^{57} Fe -0.2 to +0.2% (Dauphas et al., 2009; Hibbert et al., 2012; Nebel et al., 2014). This range reflects to a large extent mineral accumulation and crystal fractionation during igneous differentiation of isotopically light olivine. The large degree of melting within a mantle plume (e.g., Sossi et al., 2016a) prevents Fe isotope fractionation during partial melting, such that melt isotope compositions directly relate to their source Fe isotope composition (Nebel et al., 2014). One component in the Windimurra Upper Zone, being directly sourced from the mantle, can thus be constrained to a primitive mantle component (Sossi et al., 2016b).

The observed range in Fe isotopes requires that the second mixing component must have a heavy Fe isotope signature of ca +0.2‰. Because tholeiitic layered intrusions fractionate to high Fe contents (>25 wt.‰ FeO in whole rocks Vantongeren et al., 2010), and considering massive olivine-pyroxene fractionation with the preferential removal of isotopically light Fe²⁺ during the formation of an underlying Middle Zone, residual liquids

from this differentiation are expected to develop toward high Fe content with a relatively heavy Fe isotope composition. In addition, progressive crystallization of the Middle Zone will concentrate these residual, isotopically heavy liquids toward the top of the intrusion through compaction; compression of the cumulate mass is likely to trigger filter pressing (McBirney, 1995; Mathez et al., 1997). There, it forms interstitial liquid or a melt pool within a crystal mush. This liquid is defined here as liquid-in-residence with a δ^{57} Fe $\sim +0.2\%$. The origin of the extreme Hf isotope signature of this melt is uncertain, but is not unique and may be related to similar sources of extreme Hf isotopes observed in komatiites elsewhere (cf. Nebel et al., 2014).

Pulses of hot and buoyant replenishing melt from the mantle plume source will preferentially intrude into these existing crystal mush zones in an evolving Middle Zone magma chamber. Replenishing melt can thus be expected to fill areas where the crystal/melt ratio is at its lowest, thereby creating a new, larger melt-pool in the crystal mush. Mixing of liquids-in-residence was probably filter-pressed and pooled from underlying sequences in an evolving Middle Zone (heavy in Fe isotopes with a radiogenic

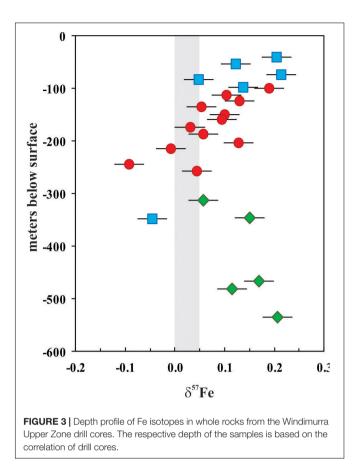
LE 1 Iron isotope composition of Windimurra cumulate rocks.

Sample ID	Sample type	δ ⁵⁶ Fe	±1s.e.	δ ⁵⁷ Fe	±1s.e.	δ ⁵⁶ Fe/ δ ⁵⁷ Fe
mag1-Std	Magnetite	-0.28	0.04	-0.41	0.06	0.681
mag1-Std	Magnetite	-0.28	0.05	-0.43	0.05	0.657
02–41.1	No	+0.16	0.01	+0.20	0.05	0.795
02–53.9	No/Gb	+0.12	0.04	+0.12	0.02	0.944
02–74.1	No	+0.13	0.03	+0.21	0.07	0.589
02–83.6	Gb	+0.02	0.01	+0.05	0.01	0.332
02–98.4H	No	+0.09	0.02	+0.14	0.03	0.635
Duplicate		+0.09	0.05	+0.12	0.05	0.747
02–98.5D	Gb	+0.12	0.03	+0.19	0.05	0.624
02–113.2	Gb	+0.07	0.03	+0.10	0.05	0.661
02-123.1	Gb	+0.10	0.04	+0.13	0.06	0.784
02–135	Gb	+0.04	0.01	+0.05	0.00	0.806
02–150.5	Gb	+0.07	0.03	+0.10	0.03	0.699
Duplicate		+0.08	0.03	+0.13	0.03	0.598
02–158	Gb	+0.05	0.01	+0.09	0.03	0.533
02–174	Gb	+0.01	0.02	+0.03	0.04	0.213
02–186.1	Gb	+0.04	0.03	+0.06	0.04	0.655
02–204	Gb	+0.10	0.02	+0.13	0.03	0.773
02–215	Gb	-0.02	0.00	-0.01	0.01	2.666
02–243.5	Gb	-0.09	0.02	-0.09	0.02	1.019
02–257	Mag/Gb	-0.01	0.03	+0.04	0.04	-0.177
02–312	Gb	+0.04	0.03	+0.06	0.04	0.782
03–345.5	Mag/Gb	+0.12	0.04	+0.15	0.04	0.769
03–347.1	Mag/Gb	-0.03	0.03	-0.05	0.03	0.675
03–466.5	Mag	+0.11	0.03	+0.17	0.04	0.651
03–480.5	Mag	+0.09	0.01	+0.11	0.02	0.780
03–534.5	Mag	+0.15	0.02	+0.21	0.03	0.725

The delta (Δ) notation is the deviation of a sample isotope composition (⁵⁶Fe)⁵⁴Fe and ⁵⁷Fe)⁷⁵⁴Fe for d⁵⁶Fe and d⁵⁷Fe, respectively) from the average IRMM-014 standard isotope composition measure before and after the samples, times 1,000. Each samples reported here is the average of three replicate analyses of the same batch. The error is the standard deviation from this average, and detailed descriptions of errors and standards are outlined in Sossi et al. (2015). No, Norite; Ga, Gabbroic, Mag, Magnetetite. Mag1-Std is the internal Monash magnetite standard with Δ^{56} Fe = -0.28‰ and Δ^{57} Fe = -0.42‰.

Hf isotope signature) in a homogeneous Hf-Fe isotope melt pond, yet with various antecrysts and possibly also partly layered. Given the sheer volume of melt required to form the Upper Zone, represented here by ca. 500 m of drill core intersection, the newly formed melt pool would likely be dominated or at least strongly affected by the fresh melt batch. Inevitably, however, crystals from the previous mush zone would be present in this blend of melts.

It remains unclear as to what extent a melt injection can disturb existing layering, but the perturbation within the melt pool is expected to be severe with respect to temperature and viscosity difference between new melt and liquid-in-residence. If magma cools below its liquidus temperature, rheologic properties change significantly in an interlocking crystal network (Philpotts and Carroll, 1996). However, reheating through magmatic recharge can cause remobilization of crystals (Irvine et al., 1998) and magma mixing occurs while a melt network is still present (Philpotts et al., 1996), especially if both liquids are compositionally similar. Replenishing liquid will likely be much



hotter and with lower viscosity, and it is assumed that within the Middle Zone magma ponds, crystallinity was still <25%, which is plausible for a spongy crystal mush at the timescales of LMI formation (Bergantz et al., 2015). We thus propose that the replenishment forged a new Upper Zone in the intrusion through a massive inflation in volume consequent to a melt surge.

Unmasking the Mixing of Similar Liquids

Despite the apparent difference in isotope compositions, both the replenished and residential liquids will be (although not isotopically but) compositionally similar, yet not identical. It is expected that the residual liquids have similar Si but higher Fe concentrations following a tholeiitic fractionation trend, whereas newly injected melts are higher in MgO with a possible komatiitic composition. The new melt blend must thus be in disequilibrium with existing crystals that formed from earlier liquids, causing some remelting. Overgrowth of crystals (and zonation) is likely common during subsequent cooling. This would lead to moderate chemical and strong isotope heterogeneity in individual minerals, a feature observed for Fe isotopes in some (Chen et al., 2014; Liu et al., 2014), but not all (Bilenker et al., 2017) layered intrusions. In the mixing scenario envisaged here, Fe isotope systematics of mineral pairs or within minerals are thus not useful to decipher the history of LMI petrogenesis, or would require high resolution isotopic analyses that is currently not achievable. Strong and non-systematic variability is expected

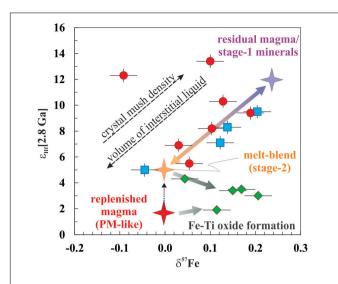


FIGURE 4 | Plot of stable Fe vs. age-corrected radiogenic Hf isotopes. Replenishing liquid (red star) with δ^{57} Fe ~ 0‰ and $\epsilon_{Hf}(t)$ ~ + 1 is admixed to liquid-in-residence, forming a new liquid (orange star). The Fe isotopes are a mixture between both liquids, whereas Hf is initially controlled by the liquid in residence. The final whole rock compositions of the samples, however, represent a mixture between minerals that formed from the liquid-in-residence (purple star) or stage-1 crystals that formed from it and newly formed minerals from the mixed liquid (orange star). Dependent on respective proportions, the whole rock will plot along the mixing trend. Magnetitites have probably retained a predominant memory of stage-1, Middle Zone liquid but will probably also record crystal chemistry affects in Fe isotopes.

if melts are very different in Fe isotope compositions, as observed in the Beiba intrusion (Chen et al., 2014; Liu et al., 2014). If they are identical, no variation is observed at all, as is the case for the Upper Zone of the Bushveld Complex (Bilenker et al., 2017).

The Windimurra Upper Zone, however, shows considerable heterogeneity in Hf isotopes that are systematic with depth and Lu/Hf Nebel et al. (2013a). Because blends of melts are expected to have a homogeneous isotope signature, the only way this can occur is through isolation of melt batches or through freezing of Hf isotopes in antecrysts from a previous melt batch. Isolating melts is difficult to reconcile with a turbulent melt injection, so we consider the latter scenario more plausible. Indeed, Nebel et al. (2013a) reported extreme Hf isotope signatures in pyroxene separates with $\varepsilon_{Hf}[t] = +15$ to +20, which is in strong support for crystals that grew from an isotopically different melt batch. It is argued here that this melt batch is the former Middle Zone.

In the proposed scenario of melt injection into an existing crystal mush zone, the systematic increase in initial Hf isotopes toward the roof (Nebel et al., 2013a) requires that a substantial amount of crystal cargo in the Upper Zone is inherited from crystallization of Middle Zone melts with distinct isotope signatures, and that these are located at higher stratigraphic levels. This initial Middle Zone crystallization is referred to here as *stage 1* crystallization and is illustrated in **Figure 5**. *Stage 2* crystallization in the newly established Upper Zone will then follow with overgrowth on existing grains and growth of new minerals with a different Hf-Fe

isotope composition. The ratio of stage 1/stage 2 minerals then defines the whole-rock isotope mixing trend observed in **Figure 4** (cf. Nebel et al., 2013a). Scatter is expected in any trend resulting out of this mix, as interstitial liquid will have Hf isotope signatures of the new melt mix, whereas Fe isotopes can be further subject to fractionation through crystal formation, two independent factors captured in a single analysis.

Isotope Contraints on Magma Mush Dynamics

Adopting the mixing scenario outlined above for Fe isotopes implies that, within the silicate layers, each whole rock Hf-Fe isotope composition is a rough reflection of the stage 2/stage 1 crystal ratio (or replenished melt blend vs. inherited crystals), which appears to gradually decrease toward the roof of the intrusion. Crystal settling in the chamber must have occurred through convection and a density contrast within the magma chamber, with the majority of the crystal cargo accumulated at the roof of the intrusion. It remains unclear why melt with the lowest crystal fraction is concentrated toward the base of the intrusion, but possibly because of an injections into an already existing, dense melt pond. Notable is that the lower density of komatiite liquid compared to existing crystals requires a physical process stopping the liquid to progress further towards the roof. A second effect can be imperfect and local limited perturbation of existing crystals during replenishment toward the roof, such that the chamber is filled and expanded (like a balloon) through an existing melt pond at the base of the newly established Upper Zone. The roof section is less affected by the melt injections. Melt infiltration, however, must have been sufficient to infiltrate all layers, albeit to different degrees, and most likely followed by rapid establishment of rhythmic layering in individual layers (Bons et al., 2015).

A remaining puzzling aspect of the intrusion are the basal Fe-Ti-rich layers of the Upper Zone, which show among the lowest $\varepsilon_{Hf}(t)$ of the sequence but a reversal in the Fe isotope signature. The Hf isotopes demand that these layers have formed from a blend of melts, the replenished liquid and the liquid-in-residence. At least some Fe-Ti oxides must thus postdate the replenishment, and were only then accumulated close to the base of the newly formed Upper Zone. For this, it seems plausible that the replenished liquid, albeit lower in Fe content, was more oxidized than the liquid-in-residence, triggering magnetite saturation through elevated $Fe^{3+}/\Sigma Fe$ levels. The lowermost magnetite horizons show the highest δ^{57} Fe with incorporation of isotopically heavy Fe³⁺ into these early during crystallisation. These either form instantly and with this crystal chemical control on Fe isotopes overrides the Fe isotope signatures of the liquids (incorporating preferentially heavy isotopes, Shahar et al., 2008). Alternatively, a redoxreaction forced instant magnetite saturation of the liquidin-residence with later magnetite formation being dominated by Fe of replenished liquid, and with this a lighter Fe isotope composition. An aspect that needs to be accounted

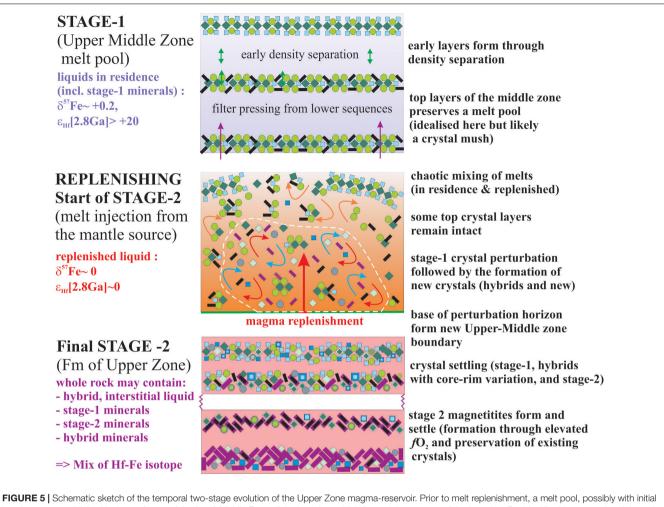


FIGURE 5 Schematic sketch of the temporal two-stage evolution of the Upper Zone magma-reservoir. Prior to melt replenishment, a melt pool, possibly with initial layering, was established in the roof zone of the (now) Middle Zone of the intrusion, which formed the top part of the intrusion. Residual liquids accumulated through filter pressing with a heavy Fe isotope composition of δ^{57} Fe $\sim + 0.2\%$ and extreme radiogenic Hf isotopes (purple star in **Figure 4**). During melt replenishment, a perturbation in the magmatic pool allowed melt and crystal re-organization. During this second stage, the new Upper Zone formed, which constitutes a mixture of newly injected melt and liquid-in-residence and its crystal cargo. Crystals that form during this process would be in disequilibrium with any hybrid melt pool. A single parental liquid did not exist.

for in our study is, however, that we report whole rock analyses. The Hf isotope composition in these rocks, composed of almost entirely magnetite, can then be dominated by interstitial liquid, which is compatible with regular cumulate behavior, whilst the Fe is driven by magnetite. The Hf-Fe isotope co-variation in the magnetitites is then only an artifact of two independent factors, combined in a whole rock analysis.

CONCLUSION

The scenario promoted here can explain a range of geochemical oddities in the Upper Zone of the Windimurra Igneous Complex and possibly other layered intrusions. Cryptic melt replenishment with incomplete mixing and variable melt-crystal ratios may be responsible for: (1) apparent chemical disequilibrium among crystals, as to overgrowth, remelting and formation of a second generation of crystals from a different magma batch; and (2), cryptic isotope layering among phases, which relate to magma replenishment of melts that appear similar in major elements but are distinct in their trace isotope systematics. Notable is that this is the case for major and trace elements. This sequence of events can explain reported Fe isotope disequilibrium among some mineral separates (Chen et al., 2014; Liu et al., 2014). For a cyclic layering to develop, however, smaller zones must have subsequently developed into density horizons with possible internal small-scale convection. This process of layering remains enigmatic and is unrelated to the replenishment, but likely continues as proposed for other layered intrusions (e.g., Bons et al., 2015).

Petrologic investigations of individual mineral phases may, in general, fail in tracking the replenishment process, because of the mix of crystals and melts in disequilibrium, perturbation of crystals, coupled with subsequent convective reorganizations of different generations of crystals. This will likely result in large variations both chemically and isotopically on a mineral scale that, in addition to subsequent layering, create a pseudosystematic agglomeration of minerals with only some chemical memory of their turbulent past. Whilst mineral studies and whole rock analyses are often complementary, individual minerals would have been affected by various stages of the mixing process and to different degrees, so may only show a snap shot of what is a complex mechanism of recharge, mixing and physical sorting. Under these circumstances, and counterintuitive to most recent studies, whole rock composition possibly yield a more detailed picture of the history of the intrusion. Noteworthy is, though, that this requires a special sequence of intrusive events and mantle sources, as is the case for Windimurra. In the context of melt replenishment into magma chambers of any kind, a twocomponent mixing as is observed here may well, at least in parts, explain the widely observed Hf isotope heterogeneity (in zircons) in plutonic bodies.

DATA AVAILABILITY STATEMENT

All datasets generated for this study are included in the article/supplementary material.

REFERENCES

- Bergantz, G. W., Schleicher, J. M., and Burgisser, A. (2015). Open-system dynamics and mixing in magma mushes. *Nat. Geosci.* 8, 793–796. doi: 10.1038/ngeo2534
- Berger, J., Lo, K., Diot, H., Triantafyllou, A., Plissart, G., and Femenias, O. (2017). Deformation-driven differentiation during in situ crystallization of the 2 center dot 7 Ga iguilid mafic intrusion (West African Craton, Mauritania). J. Petrol. 58, 819–840. doi: 10.1093/petrology/egx035
- Bilenker, L. D., VanTongeren, J. A., Lundstrom, C. C., and Simon, A. C. (2017). Iron isotopic evolution during fractional crystallization of the uppermost bushveld complex layered mafic intrusion. *Geochem. Geophys. Geosyst.* 18, 956–972. doi: 10.1002/2016gc006660
- Bons, P. D., Baur, A., Elburg, M. A., Lindhuber, M. J., Marks, M. A. W., Soesoo, A., et al. (2015). Layered intrusions and traffic jams. *Geology* 43, 71–74. doi: 10.1130/g36276.1
- Campbell, I. H., Griffiths, R. W., and Hill, R. I. (1989). Melting in an Archaean mantle plume: head its basalts, tail its komatiites. *Nature* 339, 697–699. doi: 10.1038/339697a0
- Cawthorn, R. G. (1996). Layered intrusions. Amsterdam: Elsevier.
- Cawthorn, R. G., and McCarthy, T. S. (1980). Variations in Cr-content of magnetite from the upper zone of the Bushveld complex - evidence for heterogeneity and convection currents from magma chambers. *Earth Planet. Sci. Lett.* 46, 335–343. doi: 10.1016/0012-821x(80)90049-7
- Charlier, B., Namur, O., and Grove, T. L. (2013). Compositional and kinetic controls on liquid immiscibility in ferrobasalt–rhyolite volcanic and plutonic series. *Geochim. Cosmochim. Acta* 113, 79–93. doi: 10.1016/j.gca.2013.03.017
- Chen, L. M., Song, X. Y., Zhu, X. K., Zhang, X. Q., Yu, S. Y., and Yi, J. N. (2014). Iron isotope fractionation during crystallization and sub-solidus re-equilibration: constraints from the Baima mafic layered intrusion, SW China. *Chem. Geol.* 380, 97–109. doi: 10.1016/j.chemgeo.2014.04.020
- Chen, L. M., Teng, F. Z., Song, X. Y., Hu, R. Z., Yu, S. Y., Zhu, D., et al. (2018). Magnesium isotopic evidence for chemical disequilibrium among cumulus minerals in layered mafic intrusion. *Earth Planet. Sci. Lett.* 487, 74–83. doi: 10.1016/j.epsl.2018.01.036
- Cheng, T., Nebel, O., Sossi, P. A., and Chen, F. K. (2014). Refined separation of combined Fe-Hf from rock matrices for isotope analyses using AG-MP-1M and Ln-Spec chromatographic extraction resins. *Methodsx* 1, 144–150. doi: 10.1016/j.mex.2014.08.004

AUTHOR CONTRIBUTIONS

ON and RA designed the study and the model. ON, PS, and NG wrote the manuscript. TI, AB, and RL contributed to the sampling and the data processing. All authors commented on the manuscript.

FUNDING

This study was supported by a ARC linkage grant to RA and an ARC Future Fellowship to ON (FT140101062).

ACKNOWLEDGMENTS

The Melbourne TIE team is acknowledged for support. TI publishes with permission from the Executive Director of the Geological Survey of Western Australia. Maximus Resources is kindly acknowledged for providing core material and significant contribution to an associated ARC linkage project. Reviewers are kindly acknowledged for their comments and MA for his editorial handling.

- Czamanske, G. K., and Loferski, P. J. (1996). Cryptic trace-element alteration of anorthosite, stillwater complex, Montana. Can. Mineral. 34, 559–576.
- Dauphas, N., Craddock, P. R., Asimow, P. D., Bennett, V. C., Nutman, A. P., and Ohnenstetter, D. (2009). Iron isotopes may reveal the redox conditions of mantle melting from Archean to Present. *Earth Planet. Sci. Lett.* 288, 255–267. doi: 10.1016/j.epsl.2009.09.029
- Dunham, A. C., and Wadsworth, W. J. (1978). Cryptic variations in Rhum layered intrusions. *Mineral. Mag.* 42, 347–356. doi: 10.1180/minmag.1978.042.323.04
- Ernst, R. E., and Buchan, K. L. (1997). Layered mafic intrusions: a model for their feeder systems and relationship with giant dyke swarms and mantle plume centres. *South Afr. J. Geol.* 100, 319–334.
- Ernst, R. E., and Buchan, K. L. (2001). "Large mafic magmatic events through time and links to mantle plume heads," in *Mantle Plumes: Their Identification Through Time*, eds R. E. Ernst, and K. L. Buchan, (Boulder, CO: Geological Society of America), 483–575.
- Foden, J., Sossi, P. A., and Wawryk, C. M. (2015). Fe isotopes and the contrasting petrogenesis of A-, I- and S-type granite. *Lithos* 212, 32–44. doi: 10.1016/j.lithos. 2014.10.015
- Hatton, C. J. (1995). Mantle plume origin for the bushveld and Ventersdorp magmatic provinces. J. Afr. Earth Sci. 21, 571–577. doi: 10.1016/0899-5362(95) 00106-9
- Hibbert, K. E. J., Williams, H. M., Kerr, A. C., and Puchtel, I. S. (2012). Iron isotopes in ancient and modern komatiites: evidence in support of an oxidised mantle from Archean to present. *Earth Planet. Sci. Lett.* 321, 198–207. doi: 10.1016/j.epsl.2012.01.011
- Huppert, H. E., and Sparks, R. S. J. (1984). Double-diffusive convection due to crystallization in magmas. Annu. Rev. Earth Planet. Sci. 12, 11–37. doi: 10.1146/ annurev.ea.12.050184.000303
- Irvine, T. N., Andersen, J. C. O., and Brooks, C. K. (1998). Included blocks (and blocks within blocks) in the Skaergaard intrusion: Geologic relations and the origins of rhythmic modally graded layers. *Geol. Soc. Am. Bull.* 110, 1398–1447.
- Ivanic, T. J., Nebel, O., Brett, J., and Murdie, R. E. (2018). "The Windimurra Igneous Complex: an Archean Bushveld?," in *Characterization of Ore-Forming Systems From Geological, Geochemical and Geophysical Studies*, eds K. Gessner, T. G. Blenkinsop, and P. Sorjonen-Ward, (London: Geological Society of london).
- Ivanic, T. J., Wingate, M. T. D., Kirkland, C. L., Van Kranendonk, M. J., and Wyche, S. (2010). Age and significance of voluminous mafic-ultramafic magmatic

events in the murchison domain, Yilgarn Craton. *Aust. J. Earth Sci.* 57, 597–614. doi: 10.1080/08120099.2010.494765

- Kruger, F. J. (1994). The Sr-isotopic stratigraphy of the Western Bushveld Complex. South Afr. J. Geol. 97, 393–398.
- Kruger, F. J. (2005). Filling the bushveld complex magma chamber: lateral expansion, roof and floor interaction, magmatic unconformities, and the formation of giant chromitite, PGE and Ti-V-magnetitite deposits. *Mineralium Deposita* 40, 451–472. doi: 10.1007/s00126-005-0016-8
- Liu, P. P., Zhou, M. F., Luais, B., Cividini, D., and Rollion-Bard, C. (2014). Disequilibrium iron isotopic fractionation during the high-temperature magmatic differentiation of the Baima Fe-Ti oxide-bearing mafic intrusion, SW China. *Earth Planet. Sci. Lett.* 399, 21–29. doi: 10.1016/j.epsl.2014.05.002
- Maier, W. D., Arndt, N. T., and Curl, E. A. (2000). Progressive crustal contamination of the bushveld complex: evidence from Nd isotopic analyses of the cumulate rocks. *Contrib. Mineral. Petrol.* 140, 316–327. doi: 10.1007/ s004100000186
- Mathez, E. A., Hunter, R. H., and Kinzler, R. (1997). Petrologic evolution of partially molten cumulate: the Atok section of the Bushveld Complex. *Contrib. Mineral. Petrol.* 129, 20–34. doi: 10.1007/s004100050320
- Mathison, C. I., and Booth, R. A. (1990). Macrorhythmically layered gabbronorites in the windimurra gabbroic complex, Western Australia. *Lithos* 24, 171–180. doi: 10.1016/0024-4937(90)90030-5
- Mathison, C. I., Perring, R. J., Vogt, J. H., Parks, J., Hill, R. E. T., and Ahmat, A. L. (1991). "The Windimurra Complex," in *Mafic-Ultramafic Complexes of Western Australia. CSIRO-Division of Exploration and Geosciences*, eds S. J. Barnes, and R. E. T. Hilll, (Werstern: Australia Division, Perth), 45–76.
- McBirney, A. R. (1995). Mechanisms of differentiation in the skaergaard intrusion. J. Geol. Soci. Lon. 152, 421–435. doi: 10.1144/gsjgs.152.3.0421
- Morse, S. A. (1976). The lever rule with fractional crystallisation and fusion. *Am. J. Sci.* 276, 330–346. doi: 10.2475/ajs.276.3.330
- Naslund, H. R., Turner, P. A., and Keith, D. W. (1991). Crystallization and layer formation in the middle zone of the Skaergaard Intrusion. *Bull. Geol. Soc. Denmark* 38, 165–171.
- Nebel, O., Arculus, R. J., Ivanic, T. J., and Nebel-Jacobsen, Y. J. (2013a). Lu-Hf isotopic memory of plume-lithosphere interaction in the source of layered mafic intrusions, windimurra igneous complex, Yilgarn Craton, Australia. *Earth Planet. Sci. Lett.* 380, 151–161. doi: 10.1016/j.epsl.2013.08.019
- Nebel, O., Arculus, R. J., Ivanic, T. J., Rapp, R., and Wills, K. J. A. (2013b). Upper zone of the archean windimurra layered mafic intrusion, Western Australia: insights into fractional crystallisation in a large magma chamber. *Neues Jahrb. Mineral. -Abh.* 191, 83–107. doi: 10.1127/0077-7757/2013/0249
- Nebel, O., Campbell, I. H., Sossi, P. A., and Van Kranendonk, M. J. (2014). Hafnium and iron isotopes in early archean komatiites record a plume-driven convection cycle in the Hadean Earth. *Earth Planet. Sci. Lett.* 397, 111–120. doi: 10.1016/j.epsl.2014.04.028
- Philpotts, A. R., and Carroll, M. (1996). Physical properties of partly melted tholeiitic basalt. *Geology* 24, 1029–1032.
- Philpotts, A. R., Carroll, M., and Hill, J. M. (1996). Crystal-mush compaction and the origin of pegmatitic segregation sheets in a thick flood-basalt flow in the Mesozoic Hartford basin, Connecticut. J. Petrol. 37, 811–836. doi: 10.1093/ petrology/37.4.811
- Poitrasson, F., Delpech, G., and Gregoire, M. (2013). On the iron isotope heterogeneity of lithospheric mantle xenoliths: implications for mantle metasomatism, the origin of basalts and the iron isotope composition of the Earth. *Contrib. Mineral. Petrol.* 165, 1243–1258. doi: 10.1007/s00410-013-0856-7
- Schuessler, J. A., Schoenberg, R., and Sigmarsson, O. (2007). Iron isotope fractionation during the volcanic evolution of Hekla, Iceland. *Geochim. Cosmochim. Acta* 71, A907–A907.
- Shahar, A., Young, E. D., and Manning, C. E. (2008). Equilibrium high-temperature Fe isotope fractionation between fayalite and magnetite: an experimental calibration. *Earth Planet. Sci. Lett.* 268, 330–338. doi: 10.1016/j.epsl.2008.01.026

- Sossi, P. A., Eggins, S. M., Nesbitt, R. W., Nebel, O., Hergt, J. M., Campbell, I. H., et al. (2016a). Petrogenesis and geochemistry of Archean komatiites. *J. Petrol.* 57, 147–184. doi: 10.1093/petrology/egw004
- Sossi, P. A., Nebel, O., and Foden, J. (2016b). Iron isotope systematics in planetary reservoirs. *Earth Planet. Sci. Lett.* 452, 295–308. doi: 10.1016/j.epsl.2016.07.032
- Sossi, P. A., Halverson, G. P., Nebel, O., and Eggins, S. M. (2015). Combined separation of Cu, Fe and Zn from rock matrices and improved analytical protocols for stable isotope determination. *Geostand. Geoanal. Res.* 39, 129–149. doi: 10.1111/j.1751-908x.2014.00298.x
- Tanner, D., Mavrogenes, J. A., Arculus, R. J., and Jenner, F. E. (2013). The trace element stratigraphy of the bellevue core, northern bushveld: multiple magma injections obscured by diffusive processes. J. Petrol. 55, 856–882.
- Tegner, C., Cawthorn, R. G., and Kruger, F. J. (2006). Cyclicity in the main and upper zones of the bushveld complex, South Africa: Crystallization from a zoned magma sheet. J. Petrol. 47, 2257–2279. doi: 10.1093/petrology/egl043
- Teng, F.-Z., Dauphas, N., Huang, S., and Marty, B. (2013). Iron isotopic systematics of oceanic basalts. *Geochim. Cosmochim. Acta* 107, 12–26. doi: 10.1016/j.gca. 2012.12.027
- Vantongeren, J. A., Mathez, A. E., and Kelemen, P. B. (2010). A felsic end to Bushveld differentiation. J. Petrol. 51, 1891–1912. doi: 10.1093/petrology/ egq042
- VanTongeren, J. A., and Mathez, E. A. (2012). Large-scale liquid immiscibility at the top of the Bushveld Complex. *South Afr. Geol.* 40, 491–494. doi: 10.1130/ g32980.1
- Vukmanovic, Z., Holness, M. B., Monks, K., and Andersen, J. C. O. (2018). The Skaergaard trough layering: sedimentation in a convecting magma chamber. *Contrib. Mineral. Petrol.* 173. doi: 10.1007/s00410-018-1466-1
- Weyer, S. (2008). Geochemistry What drives iron isotope fractionation in magma? Science 320, 1600–1601. doi: 10.1126/science.1160204
- Weyer, S., and Ionov, D. A. (2007). Partial melting and melt percolation in the mantle: the message from Fe isotopes. *Earth Planet. Sci. Lett.* 259, 119–133. doi: 10.1016/j.epsl.2007.04.033
- Williams, H. M., Peslier, A. H., McCammon, C., Halliday, A. N., Levasseur, S., Teutsch, N., et al. (2005). Systematic iron isotope variations in mantle rocks and minerals: The effects of partial melting and oxygen fugacity. *Earth Planet. Sci. Lett.* 235, 435–452. doi: 10.1016/j.epsl.2005.04.020
- Wingate, M. T., Kirkland, C. L., and Ivanic, T. J. (2012). 194747: metagabbro, malamiter well, geochronology record. Geol. Surv. West. Aust. Rep. Perth 4.
- Yang, S. H., Maier, W. D., Lahaye, Y., and O'Brien, H. (2013). Strontium isotope disequilibrium of plagioclase in the upper critical zone of the bushveld complex: evidence for mixing of crystal slurries. *Contrib. Mineral. Petrol.* 166, 959–974. doi: 10.1007/s00410-013-0903-4
- Yuan, Q., Namur, O., Fischer, L. A., Roberts, R. J., Lu, X. B., and Charlier, B. (2017). Pulses of plagioclase-laden magmas and stratigraphic evolution in the upper zone of the bushveld complex. *South Afr. J. Petrol.* 58, 1619–1644.
- Zeh, A., Ovtcharova, M., Wilson, A. H., and Schaltegger, U. (2015). The bushveld complex was emplaced and cooled in less than one million years - results of zirconology, and geotectonic implications. *Earth Planet. Sci. Lett.* 418, 103–114. doi: 10.1016/j.epsl.2015.02.035

Conflict of Interest: The authors declare that the research was conducted in the absence of any commercial or financial relationships that could be construed as a potential conflict of interest.

Copyright © 2020 Nebel, Sossi, Ivanic, Bénard, Gardiner, Langford and Arculus. This is an open-access article distributed under the terms of the Creative Commons Attribution License (CC BY). The use, distribution or reproduction in other forums is permitted, provided the original author(s) and the copyright owner(s) are credited and that the original publication in this journal is cited, in accordance with accepted academic practice. No use, distribution or reproduction is permitted which does not comply with these terms.